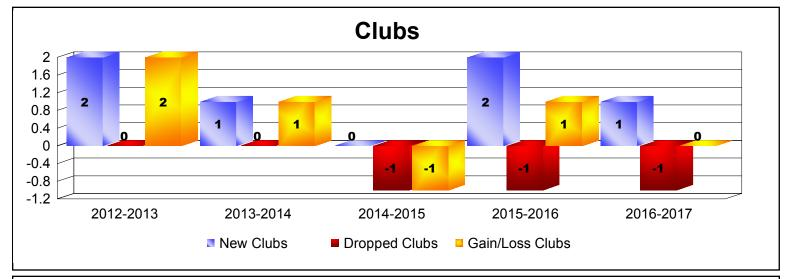
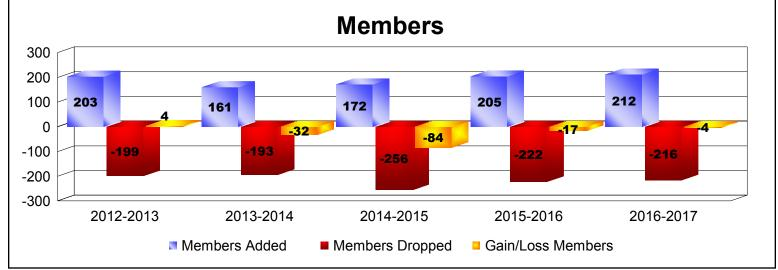
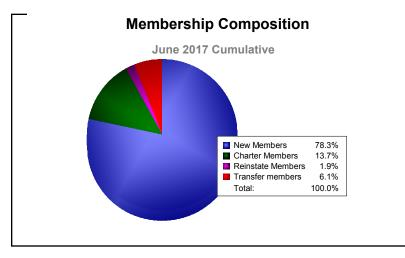
District 103 N

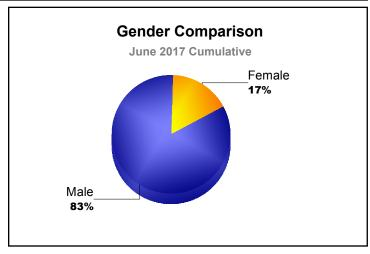
As of June 2017 Cumulative

Year	New Clubs	Dropped Clubs	Gain/ Loss Clubs	New Members	Charter Members	Reinstate Members	Transfer Members	Total Member Added	Total Members Dropped	Gain/ Loss Members
2012-2013	2	0	2	143	43	4	13	203	-199	4
2013-2014	1	0	1	122	22	5	12	161	-193	-32
2014-2015	0	-1	-1	140	0	7	25	172	-256	-84
2015-2016	2	-1	1	148	41	9	7	205	-222	-17
2016-2017	1	-1	0	166	29	4	13	212	-216	-4
Average	1	-1	1	144	27	6	14	191	-217	-27









MBR0065 Page 1 of 1 7/21/2017 12:49:17PM